22

Tucson Corvair Association Volume 24, Number 1 Tucson, Arizona March 1998





1965

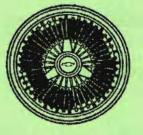


1965-66



1966



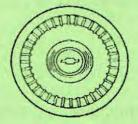


1964-66



1965-66

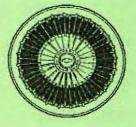
1967-69





1967-69

1967-69



TUCSON CORVAIR ASSOCIATION EST. 1975

Corvairsation is a monthly publication of the Tucson Corvair Association, which is dedicated to the preservation of the Corvair model of the Chevrolet Motor Division of General Motors. The Tucson Corvair Association is a chartered member of the Corvair Society of America (CORSA \ 857).

MONTHLY MEETINGS are held on the fourth Wednesday of each month except December. One technical/social event is planned for each month with the exception of July and August.

MEMBERSHIP DUES: Initial dues \$22.00 per year for Fa.and \$ 15.00 for singles, (includes name tag) renewable \$ 18.00 and \$ 15.00 and payable to the TUCSON CORVAIR ASSOCIATION through the Membership Chairperson.

CHANGE OF ADDRESS: Report any change of address or phone number to the Membership Chairperson. Do not report such changes to the Editor.

CORSA MEMBERSHIP DUES are \$28 per year and include a subscription to the CORSA Communique, a monthly publication. CORSA membership is not require for membership in TCA but is highly recommended. See any TCA officer for information.

CLASSIFIED ADS are free to members and \$2.50 per 4-line ad to all others.

DEADLINE for all materials submitted for publication in the Corvairsation is the 1st for that month's issue. Mail or deliver all materials to the Editor.

BUSINESS MAILING ADDRESS: 4072 E. 22nd St. #197, Tucson, Arzona 85711

BOARD OF DIRECTORS

PRESIDENT

Allen Elvick 4210 S. Preston Tucson AZ 85746 520-883-4337

VICE-PRESIDENT

Larry Dandridge 1710 S. Jefferson *10 6110 E. 5th St.*127 Tucson AZ 85711 520-571-9680

TREASURER

Allen Elvick 4210 S.Preston Tucson AZ 85746 520-883-4337

RECORDING SECRETARY

Herb Berkman 210 S. Daybright Pl. Tucson AZ 85748 520-751-9500

BOARD MEMBER-AT-LARGE Barry Cunningham 3725 E. 32nd St. Tucson AZ 85713 520-747-9028

MEMBERSHIP CHAIRPERSON

Beverly Baker Tucson AZ 85711 520-747-0840

CORVAIRSATION EDITOR

Lynn Bloom 4072 E. 22nd St.*197 Tucson AZ 85711 520-747-4842

PREVIOUS PRESIDENTS

Don Henn 520-743-3346 Lynn Bloom 520-747-4842

WHEELS AND SPOKES

CHAPLAIN Ron J. Bloom 4072 E 22nd *197 Tucson AZ 85711 520-747-4842

ASSISTANT EDITOR Van Pershing 4842W.Paseo de las Colinas Tucson, Az. 85745 520-743-9185

LIBRARAIN

Dave Baker 6110 E. 5th St. *127 Tucson AZ 85711 520-747-0840

MERCHANDISE CHAIRMAN

Don Robinson 2044 W. Shalimar Way Tucson Az 85704 520-297-1356

I am looking forward to the coming year with a mixture of apprehension and excitement. Following in Don Henn's footsteps will be a formidable task, but 1 will give it my best shot. I think that with everyones continuing support we will have a successful year.

If anyone has suggestions for outings or ways to make improvements, please let the board members know. We are looking for ways to improve participation and increase our membership base.

We had a good outing in February at the Triple C Chuckwagon Diamer. The food was good, the music was good and the jokes were great. They even made me laugh. I noticed that Herb had to remove his glasses to wipe the tears away. I think everyone had a good time. The Adventures of the Cisco Kid at the Gaslight Theatre should be another fun time. Hope to see you there.

Coming Attractions.....

WHAT: March outing at Gaslight Theatre "Adventures of the Cisco Kid"

WHEN: 3-20-98 Friday evening @5:30

WHERE: We will meet at Little Anthony's on Broadway at 5:30 for dinner. The doors of the theater open at 6:15 and food, Drinks, and desserts can be also be purchased in the the Theatre before or during the performance. Be ready to Cheet the hero and Boo the Villian.

And then.....

The next month outing is the annual meeting with Cactus Corvair At Picacho on Saturday April 18th. We are furnishing the grub and Doing the cooking. There will be crafts for sale as well as a silent Auction for the 50/50 fund raising for both clubs. Plan to be there, Hopefully the wild flowers will still be blooming.

Minutes of Membership Meeting- 2/25/98

I he regular meeting of TCA was called to order on February 25 at 7:30:22 PM, by President Don Henn, at the new location, Denny's on Broadway just east of Wilmot. This was Don's last meeting as President. There was two guests present, Robert Pensa, owner of a '62 coupe which he drove to the meeting and James Biscoff, who was visiting for the second time and is joining the club.

Treasurer (Allen Elvick) - Due to the overwhelming excitement of the elections to be held at this meeting, the Secretary went into a state of euphoric relapse and neglected to record the Treasurer's report.

Membership (Ann Henn) - There have been 17 renewals under the new dues schedule. With the three life members, this brings the current membership to 20. There are 11 past due memberships, which when paid will bring the total to 31.

Library (Dave Baker) - Nothing new

Merchandise (Don Robinson) - Don to look into a local shop that does logo's on jackets. The shop already has our logo.

Corvairsation (Lynn Bloom) - Nothing new. The deadline is still the 10th of the month but no one ever meets it.

For Sale - Carry over from last month: 67 4-dr sedan, beige, auto, was A/C. In SW part of town. Owner asking \$400 to \$500. See Gordon. Corsa dash, make offer - Dave Baker

Activities (Lynn Bloom) -

February 28 - Night at the Triple C (now past - 14 people attended. A good time was had by all). March 20, 1998 - Friday night. 7:00 PM, Gaslight Theatre for the "Cisco Kid" ("Hey Cisco, let's went"). Doors open at 6:15PM. Allen Elvick <u>needs money by March 3</u>. Prices are \$10.70 adults, \$6.42 for kids. April 18: Annual Picacho Peak joint picnic with Cactus Corvair Club. Rescheduled from April 4. Our club will supply the meat for the BBQ and do the cooking. Cactus will be in charge of the games. There will be a car judging. Everyone is encouraged to bring a "white elephant" item for the silent auction (does not have to be auto related). Proceeds will be divided between the clubs. A'comin' up, but not scheduled:

White Stallion Ranch, Boyce Thompson Arborctum Tour

Old Business - Nominations were updated: Lynn Bloom had declined the nomination for President, but Allen Elvick accepted. The updated slate: President - Allen Elvick Vice-President - Larry Dandridge Secretary - Herb Berkman Treasurer - Allen Elvick Board Member @ Large - Barry Cunningham Beverly Baker accepted appointment as Membership Chairman. (There is no known restriction on Allen holding both offices)

Parts: At the last E-board meeting Al Crispin agreed to update the inventory list, which will be published in the Corvairsation. We will be looking to increase the amount volume of parts business. If there is no increase we will reconsider liquidating the inventory.

New Business - Moved by D. Robinson: elect the slate by acclamation. Second: Gordon Cauble. Passed Unanimously.

Prizes - There were no tickets, so Larry Dandridge made some: Winners were Allen Elvick, Don Henn, Suzanne Cauble, Vern Griffith, Lynn Bloom. Next month prizes: Herb B., Don R., Allen E., Don H.

J.O.E. - Gordon Cauble told one about Lute Olson, North Dakota and an old guy.

Program - General talk about car problems, and again, none of which were resolved. Next month (that would be March) there will be a presentation on silk screening of T-shirts.

Meeting adjourned sometime around 8:51:10 PM, more or less. Respectfully submitted, Herb Berkman, Secretary

MARCH TREASURER'S REPORT

INCOME: (ACCOUNTS RECEVABLE)

Ads	
Badges/Pins	
Rafile Tickets	
Can Money	
Paris	

Dues:

Ron and Lynn Bloom	
Don Robinson	
Herb & Jonnie Berkman	
Dave & Bovorly Baker	
Bill Maynard	
Van Pershing	
Total Ducs	

EXPENSES: (ACCOUNTS PAYABLE)

Triple C Outing	168,00 **
Stamps,	.,48,50
**Used \$10.00 off coupon	

TOTAL EXPENSES: (ACCOUNTS PAYABLE)	6.50
ENDING BALANCE: (CASH ON HAND)	19.37

Respectfully Submittee Allen Elvick

"Mr. T-Square"

For over the past five years in every issue of the *CORSA Communique* there has been an ad in the classified section offering plans by "Mr T-Square" for center consoles for various models of Corvairs. Check any issue and take a look at one of the ads. Who is "Mr. T-Square"? He is Allen Schnorf of the Heart of America Corvair Owner's Association. He is an architect by trade and has been involved with Corvairs since 1968. His first Corvair was a pre-owned '65 Monza 110 purchased in 1968. It became the "daily driver" until it was retired in 1978. His daily driver now is a Corsa convertible.

It all got started several years ago when Allen tried to order several consoles from Clark's only to discover they had been discontinued. He had several Corvairs at the time and each had it's own special need. His eldest daughter had a specific stereo system envisioned for her Monza, his youngest daughter had something different in mind for the Corvair she was driving, and Allen is a CB nut with completely different needs. His first unit was done totally by trial and error. Being and architect and knowing that he planned on building two more consoles, he decided to draw some universal plans that would save a bundle of time, be more accurate and make construction easier. It then occurred to him that there were probably a lot of other people who could benefit from his efforts, so he put together plans that can be used by virtually anyone and made them available.

CONSOLES

The products that Allen offers are plans for what he calls "Creature Comforts". The most difficult of "comforts " are the consoles, because there are so many variables to contend with. The console patterns consist of full-size drawings for the basic construction and lots of ideas for making a unit that suits the individual. There would be no way for plans to include all the variations for the tons of electronic equipment that would work nicely in a Corvair, but the plans do include the basic layouts for early and late model cars with standard or automatic transmission. Many construction hints are included in the plans. The basic shell is made of plywood and is very easy to construct. With a set of these blueprints a person can eliminate hours of trial and error fitting and cutting. There's nothing magic or secret here. Anybody with plenty of creative juices and time could design themselves a nice console, but for the average "tinkerer" these plans will prove to be invaluable. There are several 24" x 36" sheets that include a myriad of clever ideas and details on installation and construction of features, from fancy cup holders to stereo equalizers and speakers to CB radios.

Some owners may wish to have only a compartment for gloves, maps, and other odds and ends. One of the units Allen built includes a courtesy light for the front passengers attached to the top of coin container/co-ax switch. This also gives light to light to the rear passenger area when lifted up. In conjunction with the co-ax switch, the installation has a 3-channel CB radio, a combination AM-FM/8-track stereo unit, 2 front speakers and an illuminated SWR meter with a radio antenna installed on the back of the console. An original Motorola reverberator control is centered above the AM-FM/8-track along with 6 toggle switches which control 7 lights and 5 additional fans. There is also a center "lift up" door that helps conceal the under-dash mounted equipment should you park somewhere undesirable and are worried about theft at least the visual temptation is gone. So, as you can see, the consoles can go from very simple and economical to very complex and expensive.

The consoles are designed for the "purist" and the "unpurist" as well. There are no holes to drill or metal to cut on the car itself. Existing hole and mounting points are used. The console can be added and later removed without evidence of its existence. Allen has build about 6 of these units personally, all different, for his own cars as well as prototypes to eliminate problems and try different ideas. With all the work he has done, if there are any bugs remaining they are very minor.

LATE MODEL HEATER IMPROVEMENTS

Another "comfort" item Allen has done a ton of work with is the heater/defroster system. He presently owns '65/'66 vintage Corvairs so hasn't done any detail work yet on early models. In designing the front defuser box on the late model cars, Chevrolet somehow managed to restrict the flow, especially toward the passengers side. Allen offers 2 large 24" x 36" sheets chocked full of details and full size patterns on the simple modifications which will greatly improve the performance of the heating system.

REAR WINDOW DEFROSTERS

At least on the late model sedans and convertibles, Chevrolet ran the duct work in a very convenient manner to facilitate the routing of hot air to the rear window. You have to wonder why it was not offered as an option, except for possibly the control



cost. It works great! You can penetrate the floorboard below the rear seat, construct and insert a damper door with a control cable, add one to three fans assemblies to the package area on coupes and sedans or the top storage area on convertibles, and direct hot air right onto the rear windows. The plans Allen offers are specifically for late model cars and, again, go into great detail. The plans include a Stage 1 installation which shows the construction of a package shelf cover which not only will do the defrosting job but make a great place to mount speakers. Stage 2 shows the details of the duct work and damper door required to route the hot air from under the rear seat to the window and Stage 3 shows the details of building a special panel for the dash that allows for an extra set of stock heater controls to operate the rear window defroster. Plans for the for late model convertibles can be ordered separately. Here too there are not great secrets but Allen has done all the dirty work eliminating 99% of the trial and error that typically go with these kinds of projects. Even though the plans do not specifically address the early model, the same principles could easily apply and the ideas from the plans would help a great deal.

CERAMIC COATING

As an architect Allen receives brochures from many manufacturers claiming how great their products are. Among these is an insulating paint by Insulating Coatings Corporation of Inverness, Florida which is intended for insulating buildings. It consists of ceramic particles similar to the material used on the space shuttles. The manufacturer appears to have emulsified the particles in the paint, producing insulating qualities that really work. Allen removed the "belly pan" and painted all the ductwork from the heater box to the front floorboard penetration. The inside face of the belly pan was rust treated and painted with a urethane coating and then the ceramic coating was added. The product appears to be a latex based so putting it directly on the rust treating or bare metal is probably ill-advised.

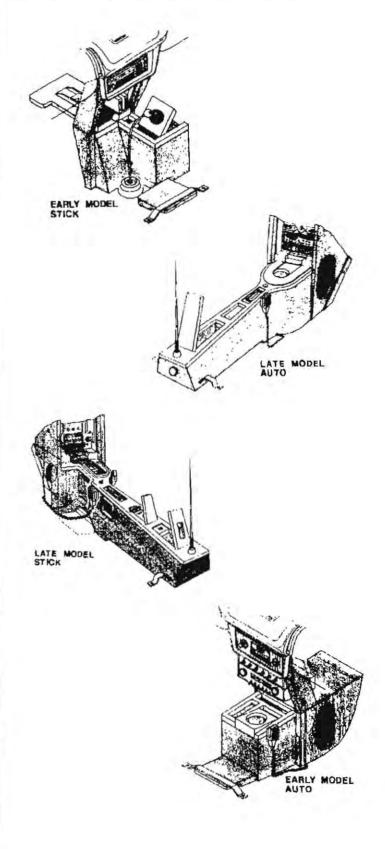
The results: On a 30°F day after idling the engine for 5 minutes, a thermometer was inserted into the heater outlet and allowed to stabilized for 5 more minutes with the engine running with the following readings:

- 175°F 140 Corsa with painted ductwork
- 130°F 140 Monza without painted ductwork
- 160°F 110 Monza with painted ductwork

With these kinds of numbers one can only imagine the heat losses experienced on a sub-zero day.

The paint is expensive though and takes about a quart of the stuff to perform the above described procedure. It can be obtained from Allen for about \$15 per quart plus his shipping and handling.

Cost of the plans and specification are minimal. Allen says he charges enough to cover the printing costs, envelopes, ads, postage, etc. The prices he is asking for the plans are well worth the cost for the voluminous amounts of information he is providing. For further information contact Allen C. Schnorf, "Mr. T-Square", P.O. Box 13025, Kansas City, MO 64105.





Happiness

Happiness is something you create in your mind, Not something you search for but can't seem to find, Not something that's purchased with silver and gold, Not something that force can capture and hold-It's just waking up and beginning each day, By counting your blessings and learning to say, It's giving up thoughts that breed discontent, And accepting what comes as a gift heaven sent-It's giving up wishing for things you have not, And making the best of whatever you've got, It's knowing that life is determined and planned, And that God holds the world in the palm of His hand-And it's by completing what God gives you to do, That you find contentment—and happiness too.

60 Fun Things to Do in an Elevator

60 Fun Things to Do in an Elevator

- 1. Make race car noises when anyone gets on or off.
- Blow your nose and offer to show the contents of your kleenex to other passengers.
- Grimace painfully while smacking your forehead and muttering: "Shut up, darn it, all of you just shut UP!"
- 4. Whistle the first seven notes of "It's a Small World" Incessantly.
- 5. Sell Girl Scout cookies.

On a long ride, sway side to side at the natural frequency of the elevator.

- 7. Shave
- Crack open your briefcase or purse, and while peering inside ask: Got enough air in there?"
- Offer name tags to everyone getting on the elevator. Wear yours upside- down.
- Stand slient and motionless in the corner, facing the wall, without getting off.
- When arriving at your floor, grunt and strain to yank the doors open, then act embarrassed when they open by themselves.
- Lean over to another passenger and whisper: "Noogle patrol coming!"
- Greet everyone getting on the elevator with a warm handshake and ask them to call you Admiral.
- 14. One word: Flatulence!
- 15. On the highest floor, hold the door open and demand that it stay open until you hear the penny you dropped down the shaft go "plink" at
- the
- bottom.
- 16. Do Tal Chi exercises.
- 17. Stare, grinning, at another passenger for a while, and then announce: "I've got new socks on!"
- When at least 8 people have boarded, mean from the back: "Oh, not now, Darn motion slokness!"
- 19. Meow occasionally.
- 21. Bet the other passengers you can m a guarter in your wood
- 22. Frown and mutter "gotta go, gotta go" then sigh and say "oops!"
- 23. Show other passengers a wound and ask if it looks infected.
- 24. Sing "Mary had a little lamb" while continually pushing buttons.
- 25. Holler "Chutes away!" whenever the elevator descends.
- 26. Walk on with a cooler that says "human head" on the side.
- Stare at another passenger for a while, then announce "You're one of THEMI" and move to the far comer of the elevator.
- 28. Burp, and then say "mmmm...tastyl"
- 29. Leave a box between the doors.
- 30. Ask each passenger getting on if you can push the button for them.
- 31. Wear a puppet on your hand and talk to other passengers "through"
- it.
- 32.. Start a sing-along.
- 33. When the elevetor is slient, look around and ask "is that your beeper?"
- 34. Play the harmonica.
- 35. Shadow box.
- 36. Say "Dingi" at each floor.
- 37. Lean against the button panel.
- 38. Say "I wonder what all these do" and push the red buttons.
- 39. Listen to the elevator walls with a stethoscope.
- 40. Draw a little square on the floor with chalk and announce to the other passengers that this is your "personal space."
- 41. Bring a chair along.
- 42. Take a bite of a sandwich and ask another passenger: "Wanna see wha in muh mouf?"
- 43. Blow spit bubbles.
- 44. Pull your gum out of your mouth in long strings.
- 45. Announce in a demonic voice: "I must find a more suitable host
- body."
- 46. Carry a blanket and clutch it protectively.
- 47. Make explosion noises when anyone presses a button.
- 49. Stare at your thumb and say "I think it's getting larger."
- If anyone brushes against you, recoil and holler "Bad touch!"
 Bring a water pistol. Soak everyone's shoes.
- 52. Start brushing off invisible bugs from your arms, screaming "Aaughhl Get them offi"
- 53. Challenge your neighbor to a "Tic-Tac-Toe" tournament.
- 54. Laugh hysterically for five seconds, stop, and glare at the other passengers like they are crazy.
- 56. Make chalk drawings on the walls.
- 57. As the elevator is going up, jump violently up and down, shouting "Down! I said down, darn it!"
- 56. Crouch In one corner and grow! menacingly at everyone who gets

59. Try to get a game of "Twister" going.

÷

- 60. Wrinkle your nose and smell the air repeatedly. Sniff at your neighbor
 - suspiciously, give a disgusted frown, and take a step away.

TUCSON CORVAIR ASSOCIATION LIBRARY

1960 Corvair Shop Manual 1961 Corvair Shop Manual 1962-63 Corvair Shop Manual 1964 Corvair Shop Manual 1965 Corvair Shop Manual 1966 Corvair Shop Manual Supplement 1967 Corvair Shop Manual Supplement 1968 Corvair Shop Manual Supplement 1969 Corvair Shop Manual Supplement 1965-69 Corvair Service Manual The Auto Body Repair Book How to Keep Your Corvair Alive Chassis and Body Parts Catalog, 1960-69 Servicing the Corvair-Powerglide Transmussions Corvair Reference Guide American Corvair Parts Catalog Clark's Corvair Parts Catalog, 1995-98 Wall's Underground Corvair Parts Catalogue, 1996 Cai Collectors' Magazine, 1979 Corvair Decade Corvair Affair How to Hot Rod Corvair Engines Chilton's Repair and Tune-up Guide for the Corvair Unsafe at Any Speed, Ralph Nader Stories from a Twentieth-Century Life, Sears Corvair History and Restoration Windmill, 3-1-71 to 10-1-72 Corsa Communique, 1972 to present issue Corsa Quarterly, 1971 to summer 1978 Corvairsation, 1978 to present issue Corvair Tech Guide, 1996 Southwest Corvair Catalog, 1997

TOOLS AVAILABLE

Corvair Tow Bar with Lights Steering Bolt Bushing Replacement Tool Blower Bearing Greaser Idler Arm Replacement Tool

VCR TAPES AVAILABLE

Engine Tune-up Corvair Movies by GM This Old "Vair" National Convention, 1990, Ontario, CA Pot Luck Party, 1991, Bakers

CHECK OUT PROCEDURE

Call Dave Baker, 747-0840 Items checked out should be returned no later than second meeting.

Items are subject to recall early if requested by another member. If checking out or returning items at a meeting, prior arrangements must be made with the librarian. Use of library is for current members only.

WE'RE YOUR DISCOUNT CORVAIR PARTS

FOR THE 90'S AND BEYOND!



SERVICE SELECTION SATESFACTION SIMPLE!

FOR 23 YEARS WE'VE BEEN SUPPLYING CORVAIR OWNERS WITH THE PARTS THEY NEED - ALL AT THE BEST DISCOUNT PRICES! REPRODUCED PARTS, USED PARTS, REBUILDING SERVICES - WE HAVE IT ALL! BEFORE YOU BUY MAKE SURE TO CHECK US OUT - 30 DAY NO-RESTOCKING, ONE YEAR GUARRANTEE ON MOST PARTS AND SERVICES. FAST, SAME DAY SERVICE. ALL MAJOR CREDIT CARDS ACCEPTED. TOLL FREE ORDER NUMBER (1-800-825-8247). GIANT SELECTION!

ORDER OUR GIANT MAIL ORDER CATALOG - THE CORVAIR BOOK -\$5.00 NOW REFUNDABLE WITH FIRST ORDER OF \$100.00 OR MORE! ALSO MAKE SURE YOU'RE ON OUR SUBSCRIPTION LIST FOR OUR FREE NEWSLETTER - THE CORVAIR NEWS WE NEED YOUR NAME & ADDRESS! CORVAIR LINDERGROUND INC PO BOX 339 DUNDEE, OR 97115 1-503-434-1648 9-5 M-F FAX 1-503 434-1648 WWW.CORVAIRLINDERGROUND.COM



From one Corvair lover to another

CORVAIRS

by CREATIVE STITCHES 2710 Cancun Court Grand Junction, CO 81506 (970) 245-4722

Member of CORSA and Tucson Corvair Ass'n





Home Repair 889-7516 1-520-429-0627

Painting, Remodeling Coolers, Roofs, Mobile Repairs General Contractor Insured - Bonded - License #103332 #106963



Ron J. Bloom Contractor Bonded/Licensed/insured Estoblished in 1981

Phone 520-745-0887 Fax 520-745-5454 4072 E. 22nd St., Suite 197 Tucson, AZ 85711-5334

Warm Air Heating Cooling& Ventilating C-39R Lic #091735

Service Malntenance Home Improvements C-62 Lic #091069

Commercial Cooling/Heating

VAIRS AND SPEARS

EST. 1975

FOR SALE: 1967 MONZA 4 DR. SEDAN. RESTOREABLE, MINOR FRONT END DAMAGE. NO RUST \$ 500.00 OB0 FOR MORE INFO CALL EDDIE 520-748-8507 OR 520-740-1234 GORDAN CAUBLE 520-299-1122

FOR SALE: 1965, OPEN. 110/AUTO, NEW MIST BLUE PAINT, NEW WHITE TOP, & UPHOLSTERY, GOOD TIRES. ASKING \$ 4300.00 FOR MORE INFO, CALL DON HENN " 520-743-3346 "

FOR SALE: CORVAIR PARTS. Large outdoor yard full of great Corvair parts. Call Barry Cunningham for information at (520)747-9028.

CORVAIR PARTS: Large selection of early and late. Resonable prices. Larry Dandridge, (520) 571-9680.

******NOTE--- Ads in Vairs and Spears are free to TCA members. Non-members can place a four line ad for \$2.50. Send ads directly to Corvairsation editor*****



All and the state of the state	Aller and an and a second second	3
TTTTTTTTTTTTTTTTTTTTTTTTTTTTTTTTTTTTTTT	rTTTYTTTTTTTTTTTTTTTTTTTTTTTTTTTTTTTTT	TTT
T		т
T		т
T TUCSON CORVAIR ASSOCIATION REGUL	AR MONTHLY MEETINGS	т
T FOURTH WEDNESDAY of each month	(except December)	т
T		т
T DENNY'S RESTAURANT 6484 E.BROAD	DWAY. Tucson, Az.	т
T		т
T 6:00 pm: Parking Lot Bull	Session	т
		T
		T
		-
TTTTTTTTTTTTTTTTTTTTTTTTTTTTTTTTTTTTTTT		TT
000000000000000000000000000000000000000		CCCC
C COMING EVENTS	PLEASE CONTACT A	С
С	BOARD MEMBER WITH	С
С	ANY SUGGESTIONS	С
С		С
C Mar to : Caslint		С
c All Calification		С
C April 18 - Annual Ticn	iç.	С
C Mar. 20 = Gaslight C April 18 = Annual Picno With Cactus (llab	С
C		С
c ·	and the second	С
C Regular Monthly Meeing, W	edesday Mar. 25, 1998	С
C TCA Executive Board Meeting:		С
C DENNY'S RESTAURANT 6		С
222222222222222222222222222222222222222	000000000000000000000000000000000000000	CCCC
ΑΑΑΑΑΑΑΑΑΑΑΑΑΑΑΑΑΑΑΑΑΑΑΑΑΑΑΑΑΑΑΑΑΑΑΑΑΑΑ		AAA
A Tucson Corvair Association	(SCSO)	
A 4072 E. 22nd St. Suite 197	PM	22
A Tucson, Arizona 85711	1935	2
A Fax [520-745-5454] (TUCBON / /)	FIRST CLASS MAIL	
A GUAU		
A		A
A		A
A		A
A CORVAIR		A
BUCHEVPOLET		A
A CONSA		A
A	Van & Vicki Pershing	A
A	4842 W.Paseo De Los Colin	AA
A	Tucson, Az 85745	A
A	Jan. 98	A
A		
ААААААААААААААААААААААААААААААААААААААА	ин	AAA

-

-